India Report

















2024 Edelman Trust Barometer

Methodology

Annual online survey in its 24th year

Fieldwork conducted: Nov 3 - Nov 22, 2023

28

32,000+

1,150_{+/-}

Countries

Respondents

Respondents per country**

Argentina	Colom	bia	
Australia	France)	
Brazil	Germa	Germany	
Canada	India	8	
China	Indone	esia	

Ireland Italy Japan Kenya Malaysia

Mexico Netherlands Nigeria Saudi Arabia

Singapore

S. Africa S. Korea Spain Sweden

Thailand

UAE UK U.S.

Data collected is representative of the general population across age, gender, region and ethnicity/nationality (where applicable) within each country.

Global averages

Unless otherwise indicated, global averages are composed of all 28 countries surveyed.

Statistical significance







Significant change

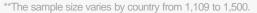
Indicates a statistically meaningful difference or change in the data that is unlikely to be due to chance or a random fluctuation.

All indicated year-over-year significant changes were determined using a t-test set at a 99%+ confidence level.

Shortened question text

Throughout the report, question text has been edited for readability.

For more details on global averages, country-specific sample information, or to see the full text for any shortened statements, please see the Technical Appendix



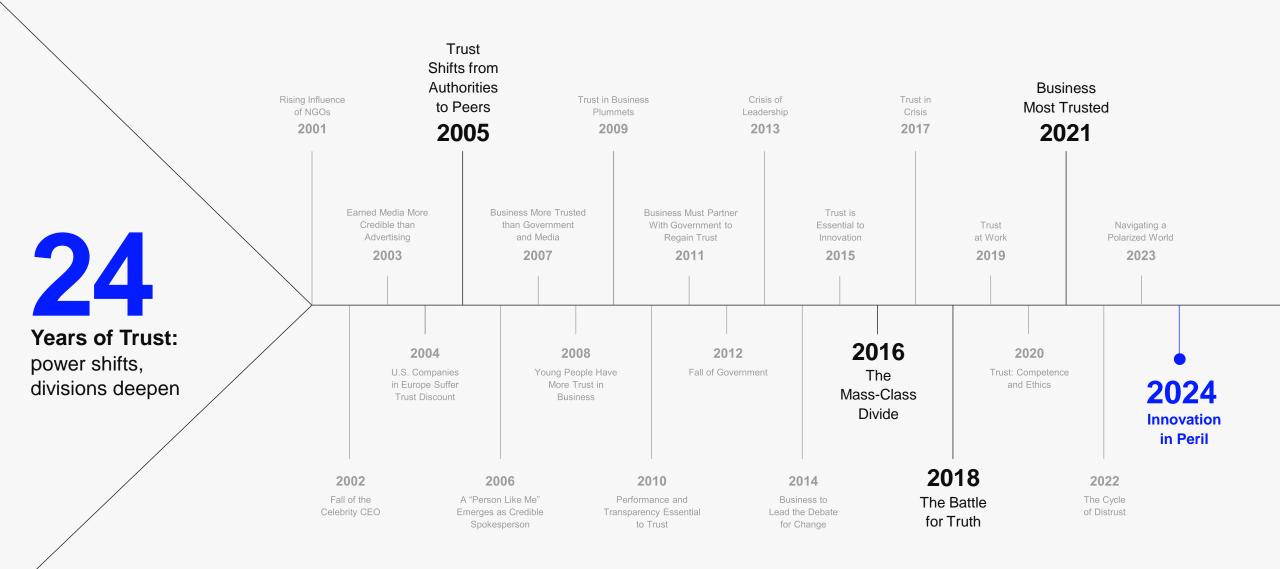
28-market global data margin of error: General population +/- 0.7 percentage points (n=32,492)

Country-specific data margin of error: General population +/- 3.3 to 3.9 percentage points (varies by country based on sample size, n=1,109 to n=1,500)

Margin of error is calculated at the 99% confidence level









A Global Referendum on Innovation in Society

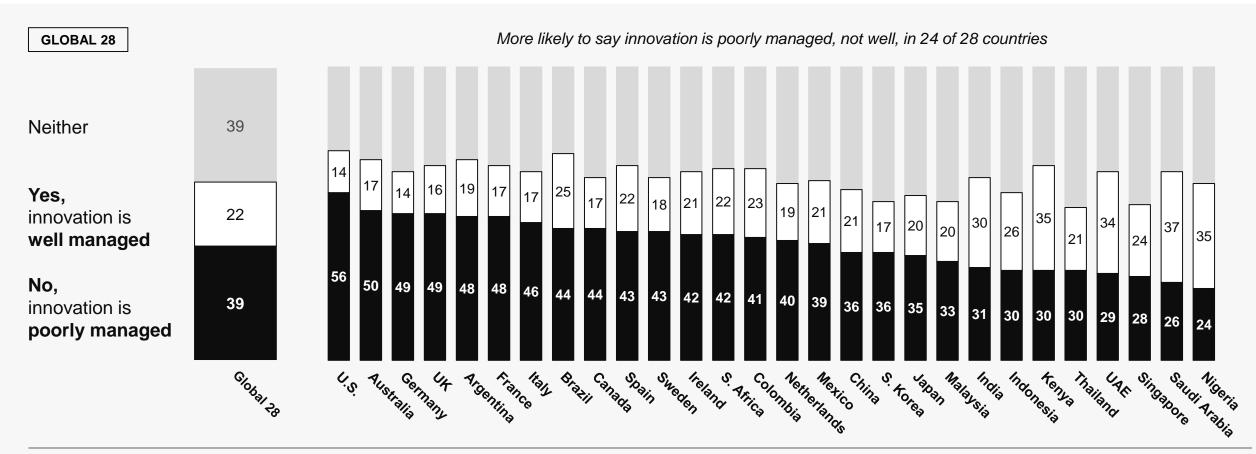
Dec 2021 Aug 2022 Jan 2023 Nov 2023 **Covid vaccinations** U.S. passes the 100 million people log At COP 28, countries Progress save over 14 million Inflation Reduction on to Chat GPT in its commit to transition lives in their first year Act, designed to first two months away from fossil fuels incentivize green innovation 2024 What will Elections in lead society to 64 countries accept or reject 49% of the world's innovation? population eligible July 2022 Sept 2023 Dec 2023 Nov 2023 **Pushback** to cast their vote India's Prime Minister **Beijing rescinds** U.S. Republican **Dutch Freedom Party** first vaccine presidential frontrunner cautions citizens after wins power in protest mandates after campaigns against a spate of deepfake of green mandates 2 days of backlash electric vehicle videos transition



P. 4

Nearly All Countries More Likely to Believe Innovation is Mismanaged Rather Than Well Managed

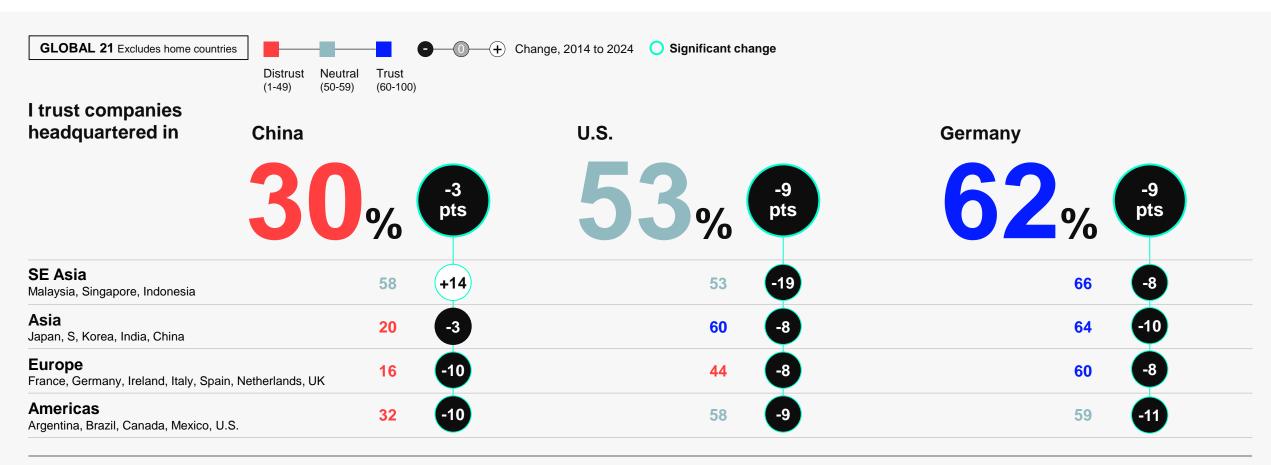
On average, percent who say





Less Trust for Companies Headquartered in Global Powers: 10-Year Shift

Percent trust in companies headquartered in each country, among respondents from outside each country being rated







To Be Trusted With Innovation, Give Me a Voice

Percent who say this is **important** to earning or keeping their trust in each institution to be good managers of change, showing the top 3 actions

GLOBAL 28

Across institutions, listening is a top 3 trust-building action

Business	%
Keep innovations affordable	84
Communicate pluses and minuses	83
Hear our concerns, let us ask questions	82

NGOs	%
Aid the vulnerable	79
Hear our concerns, let us ask questions	78
Help people keep up	78

Government	%
Hear our concerns, let us ask questions	82
Communicate pluses and minuses	80
Institute safeguards	80

Media	%
Hear our concerns, let us ask questions	81
Communicate pluses and minuses	81
nvestigate innovations	80



Optimism keeps trust buoyant in India

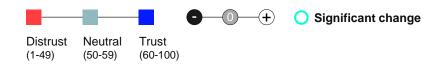




Trust Index 2023 to 2024: Developing Countries Lead on Trust

Trust Index

(average percent trust in NGOs, business, government, and media)



2024 Trust Index among

Developing countries 63

Developed countries 49

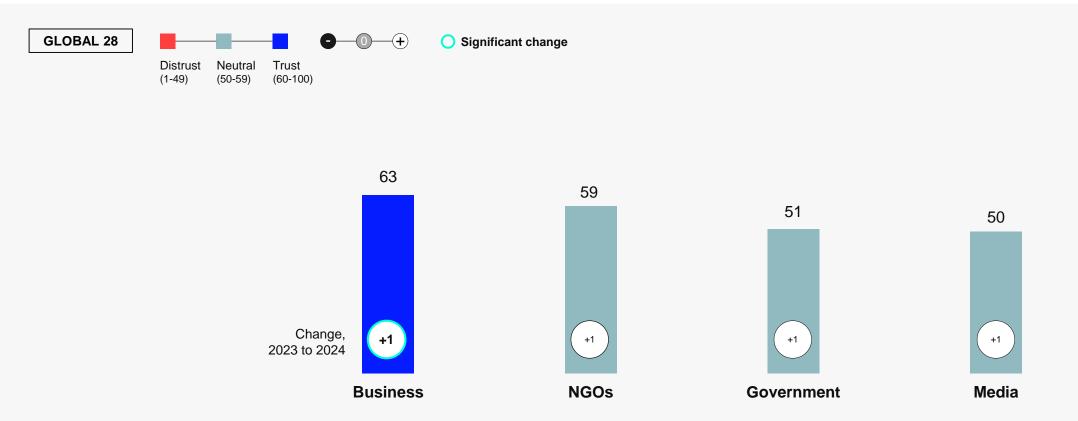
2024 Edelman Trust Barometer. The Trust Index is the average percent trust in NGOs, business, government and media. TRU_INS. Below is a list of institutions. For each one, please indicate how much you trust that institution to do what is right. 9-point scale; top 4 box, trust. General population, 28-mkt avg., and by developed and developing countries. Year-over-year changes were tested for significance using a t-test set at the 99%+ confidence level.

Due to a translation inconsistency in France, the 2023 Trust Index has been imputed using a model. For more details, please see the Technical Appendix.

2023 2024 **General population General population** Global 28 Global 28 China 79 83 China India 📧 Indonesia 74 UAE UAE India 🎩 73 Indonesia Saudi Arabia Saudi Arabia **Greatest changes in** Singapore 66 70 Thailand Thailand 66 Malaysia +7 63 Kenya S. Korea 67 Singapore 62 Malaysia Kenya 64 +6 Malaysia 61 Mexico 61 Nigeria Nigeria +5 Mexico Nigeria Netherlands Netherlands +4 Thailand 53 Brazil 53 Brazil 52 Canada Canada +4 Australia Colombia Australia China 50 Italy 50 Italy 49 Sweden 49 S. Africa Colombia Australia 48 Sweden UK 48 Ireland 47 Colombia U.S. 48 47 France 47 France 47 Ireland S. Africa 47 46 Spain 46 Germany 46 U.S. Spain Germany UK 43 S. Korea Argentina Argentina 38 Japan 39 Japan UK now among S. Korea least-trusting countries UK

Business Remains Only Trusted Institution Globally

Percent trust

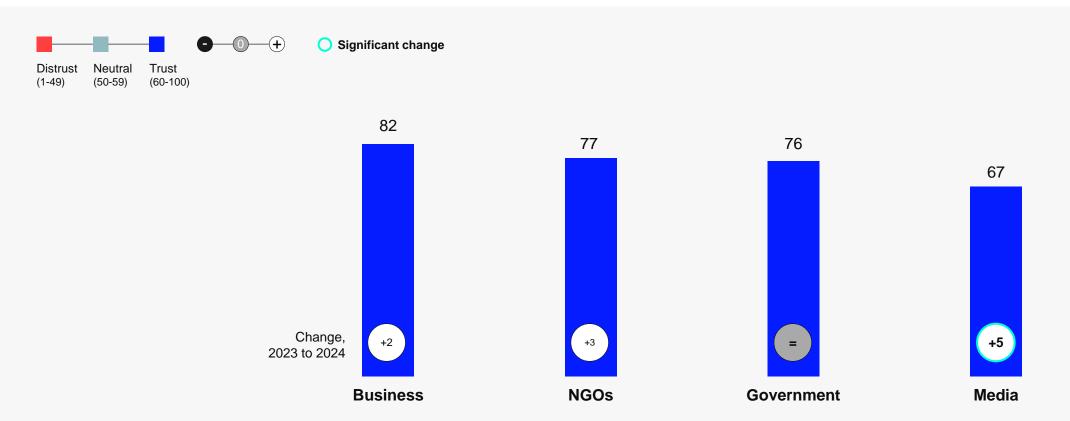


2024 Edelman Trust Barometer. TRU_INS. Below is a list of institutions. For each one, please indicate how much you trust that institution to do what is right. 9-point scale; top 4 box, trust. General population, 28-mkt avg. Year-over-year changes were tested for significance using a t-test set at the 99%+ confidence level.



All Institutions Trusted in India

Percent trust, in India

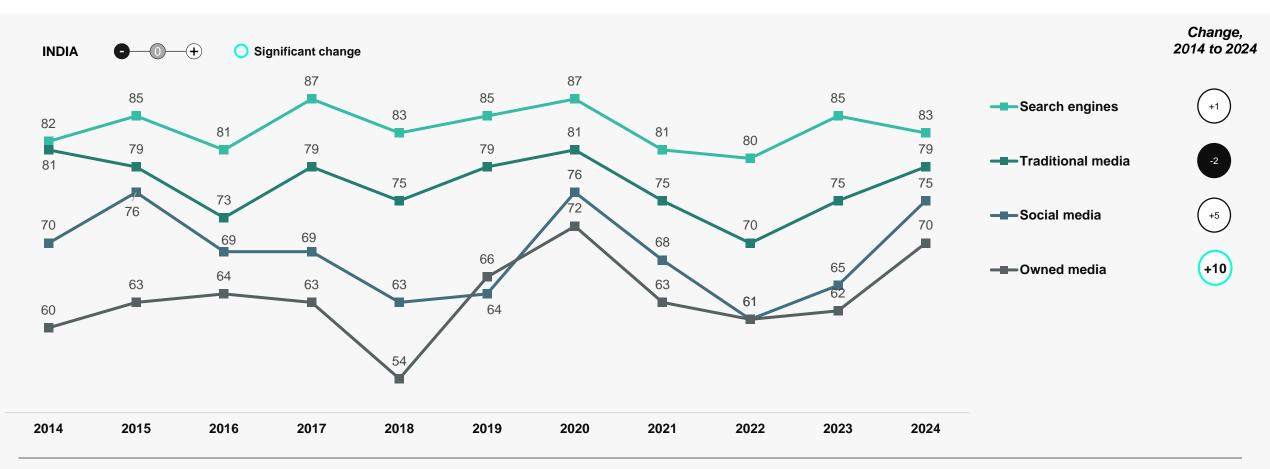






Trust In News Sources Are Up

Percent trust in each source for general news and information, in India






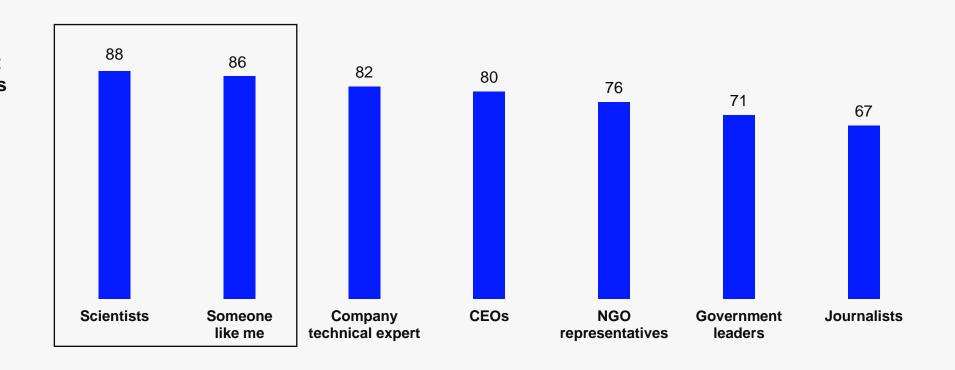


Dispersion of Authority: Peers on Par With Scientists

Percent trust in, India



I trust each to tell me the truth about new innovations and technologies







I'm Doing My Own Research: Help Me Find Information I Can Trust

Percent who say, in India

This is where I get most of my information about new technologies and innovations

Showing top 5 of 9 items

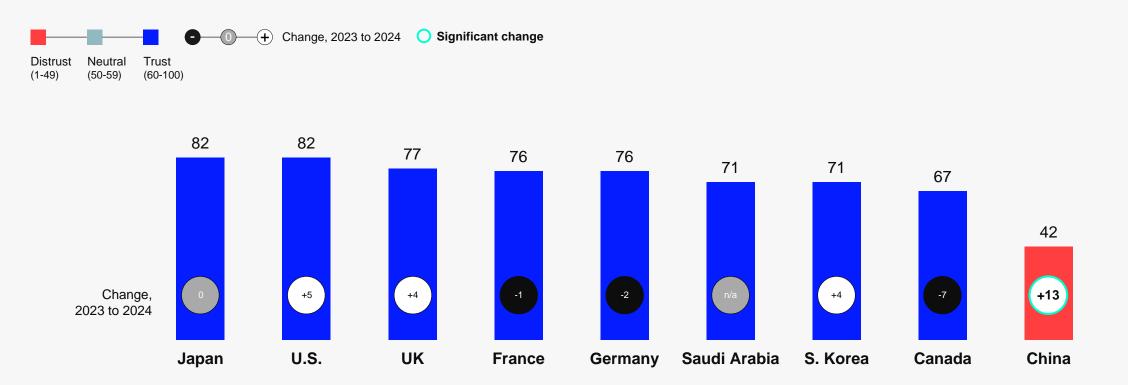






Trust in Companies Headquartered in Foreign Countries

Percent trust in companies headquartered in each country, among respondents from India




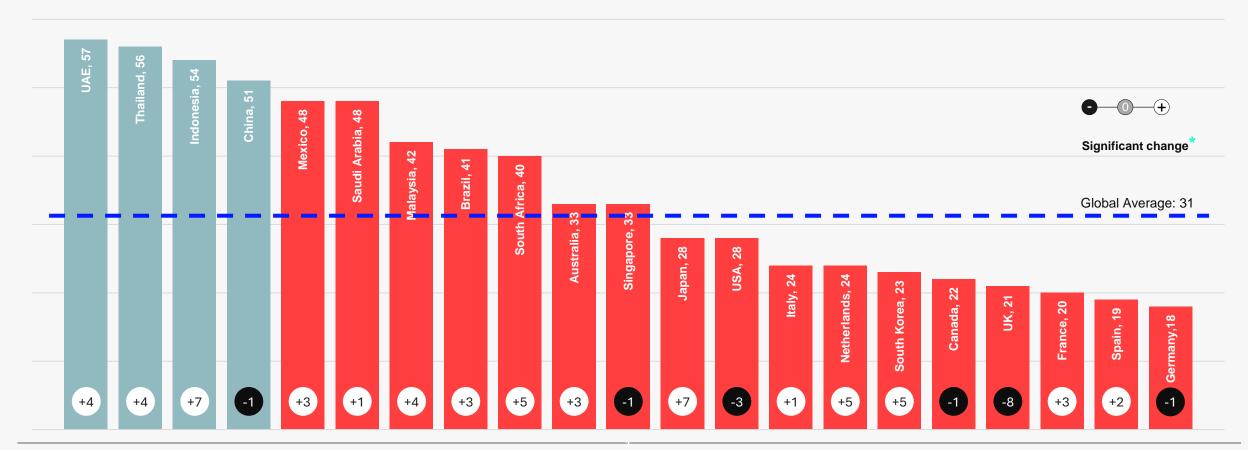




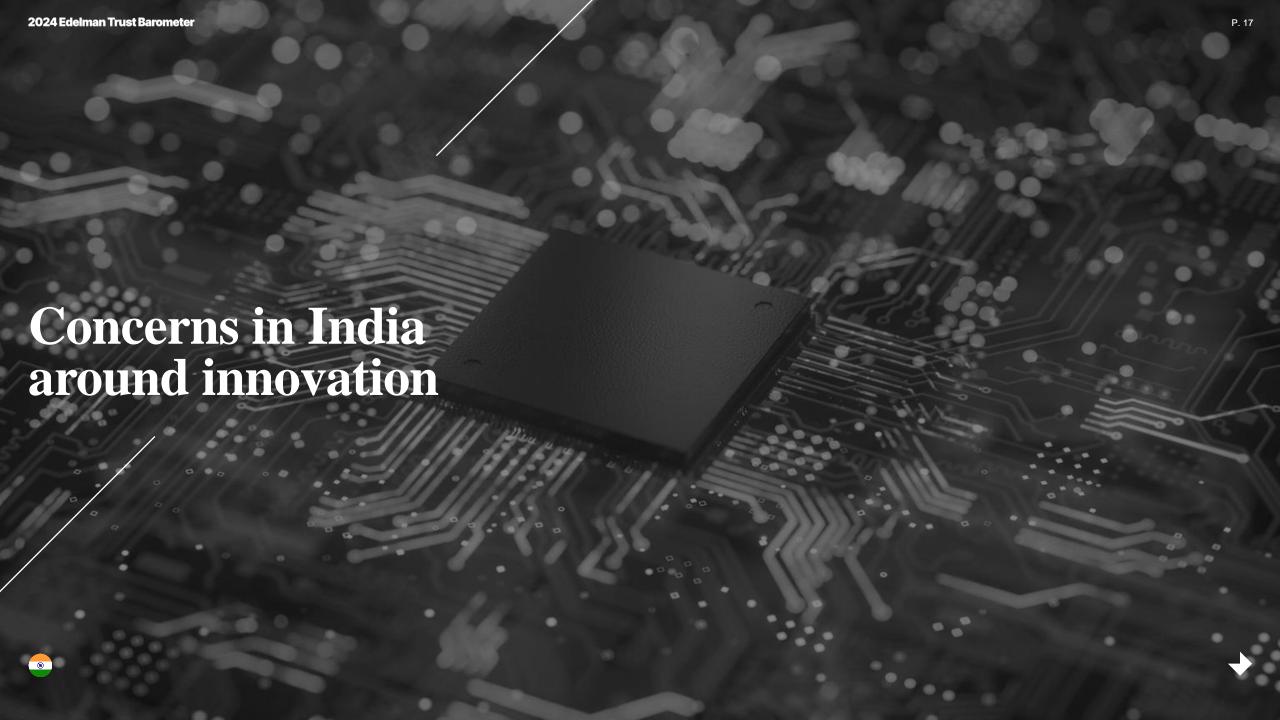
Trust in Companies Headquartered in India Rising Slowly

Percent trust in companies headquartered in India



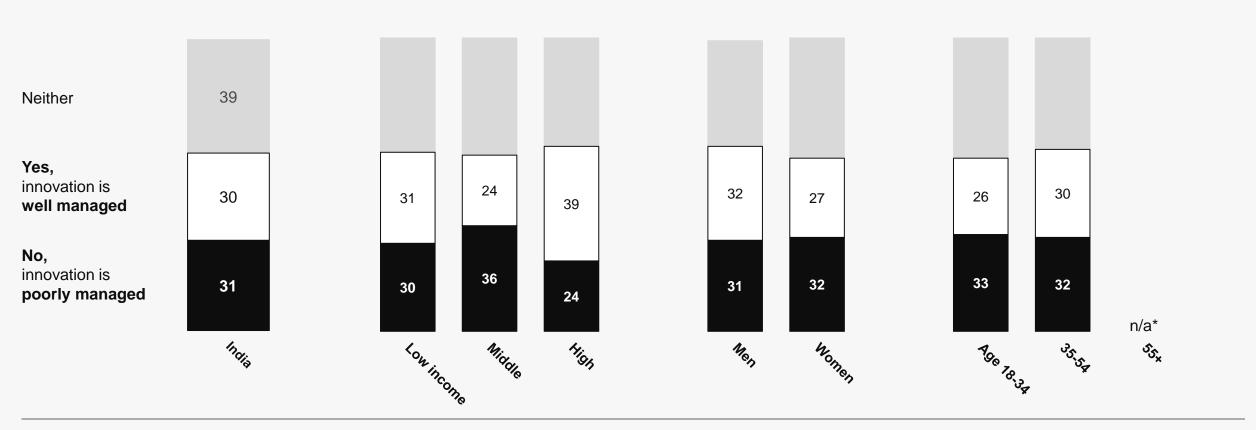






In India, Concern Innovation is Mismanaged Shared Across Income, Gender, and Age

On average, percent who say, in India

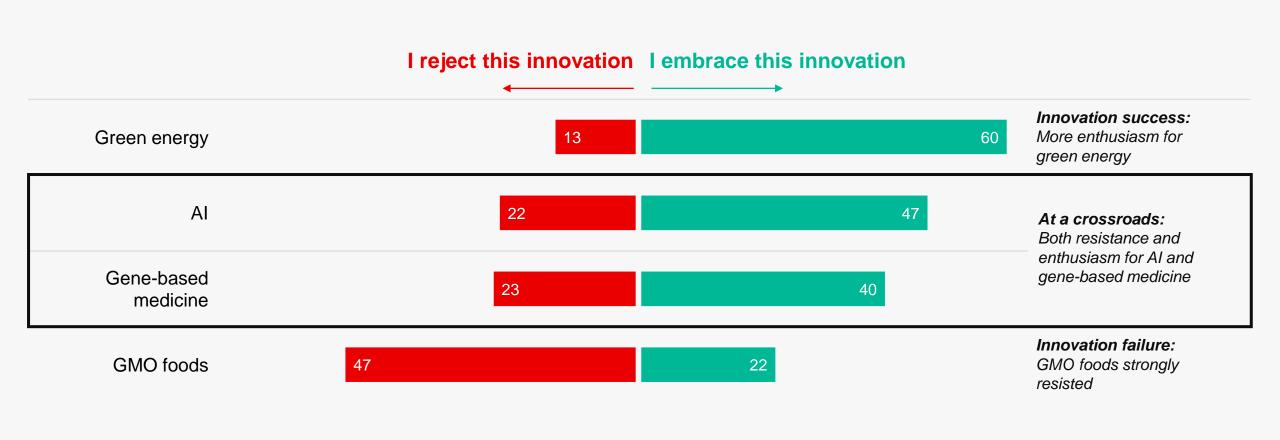






Acceptance of Innovation at Stake

Percent who say, in India







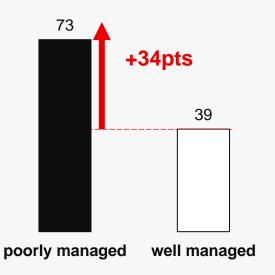
When Institutions Mismanage Innovation, We Feel Both Technology and Society Are Leaving Us Behind

Percent who say, in India

Innovation is...

Technology is changing too quickly, in ways that are not good for people like me

Our society is changing too quickly and not in ways that benefit people like me





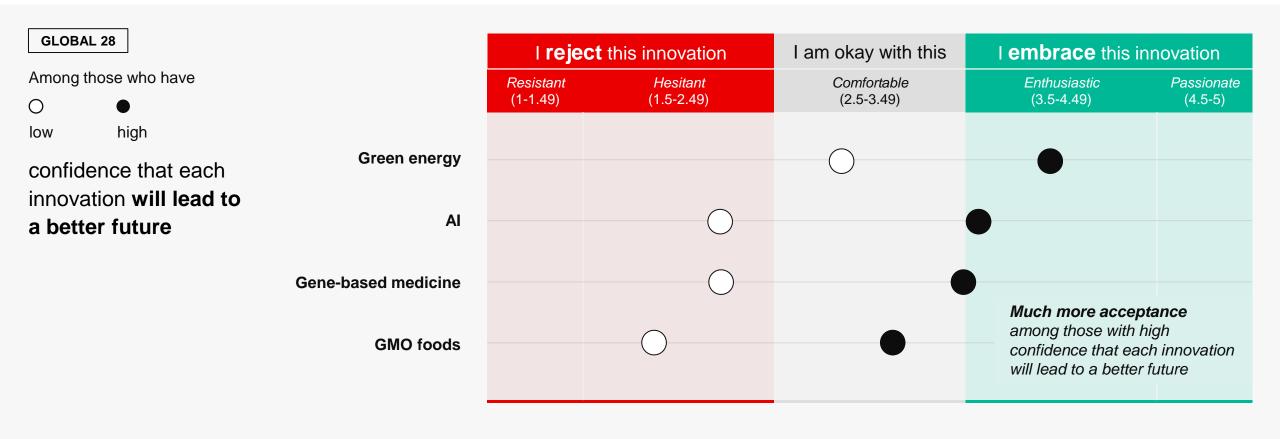






Show Me How Innovation Will Bring Us a Better Future

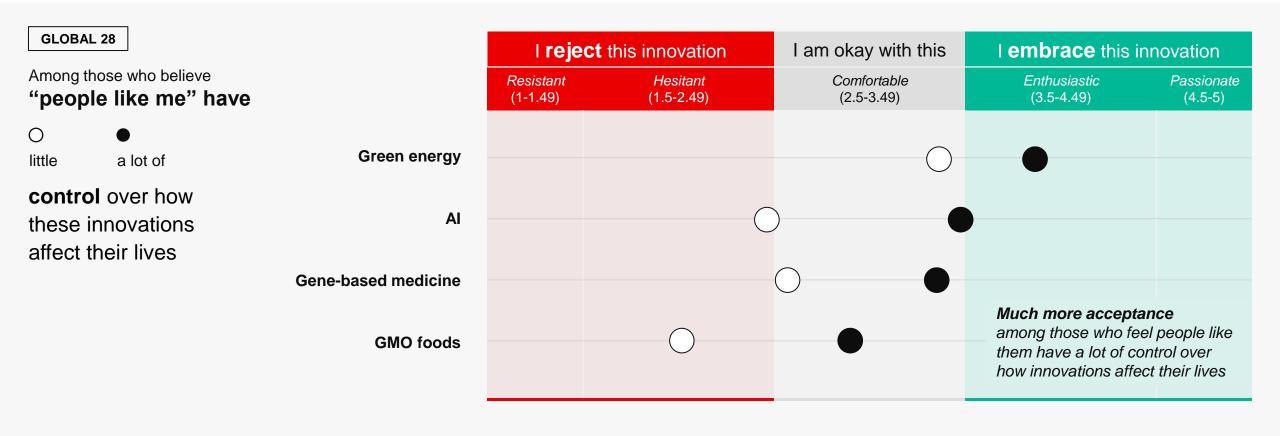
Average acceptance rating





To Earn My Acceptance, Give Us Control Over the Impact of Innovations

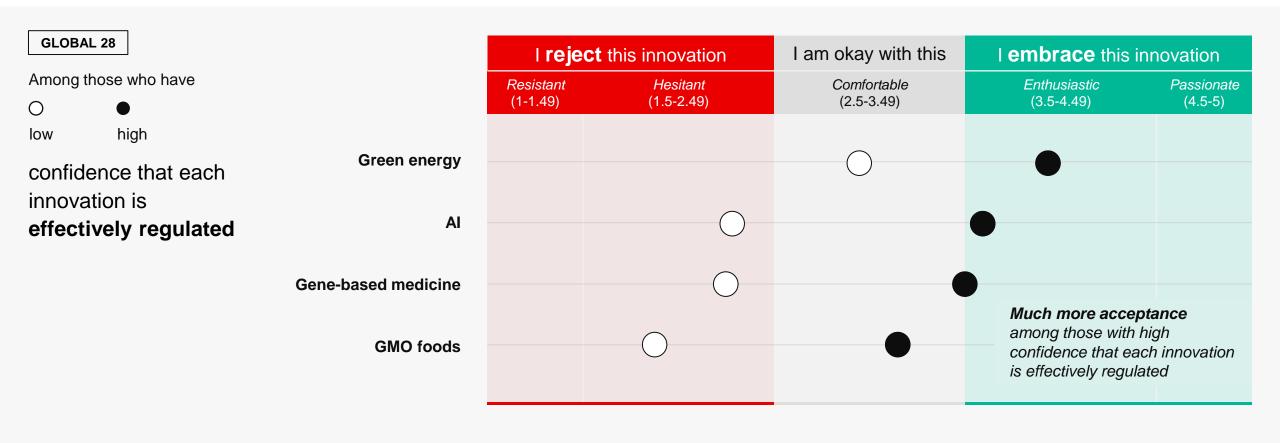
Average acceptance rating





Confidence in Effective Regulation Drives Adoption

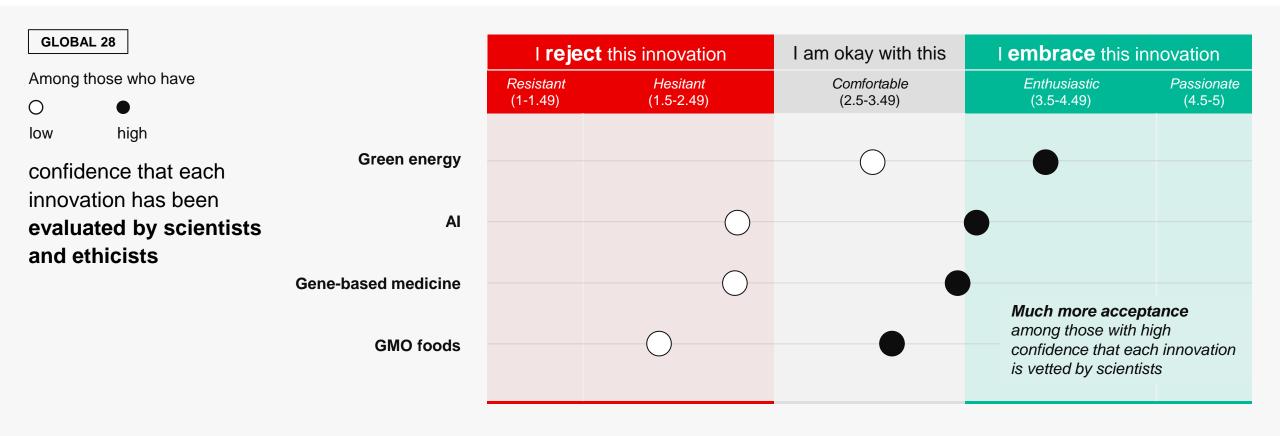
Average acceptance rating





To Earn My Acceptance, Show Me the Innovation Is Vetted by Scientists and Ethicists

Average acceptance rating







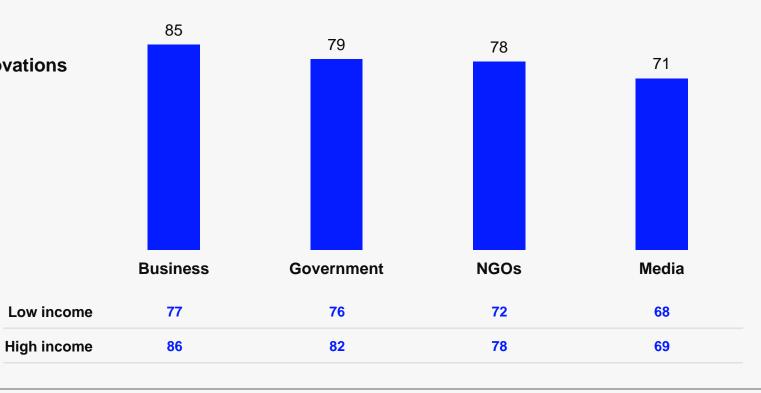
Business Most Trusted to Integrate Innovation into Society

Percent trust, in India



I trust each with the introduction of innovations into society, ensuring they are

- Safe
- Understood by the public
- Beneficial
- Accessible







Over Past Decade, Demand for Business-Government Partnership on Innovation Surges

Percent who say

GLOBAL 22



+ 2015 to 2024

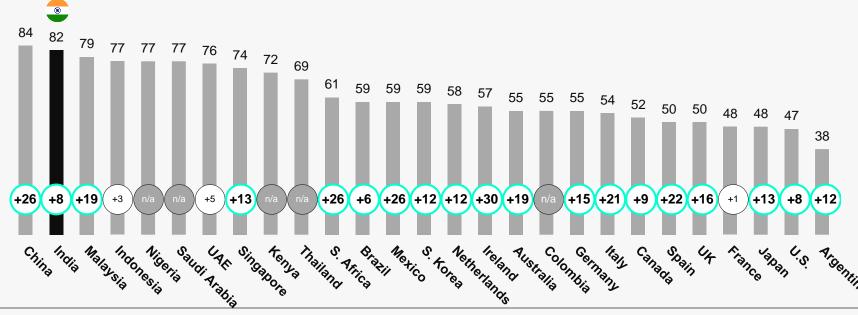
Significant change

If business partners with government,

I would trust it more with technology-led changes











CEOs: Address Impacts of Innovation in Society

Percent who say, India

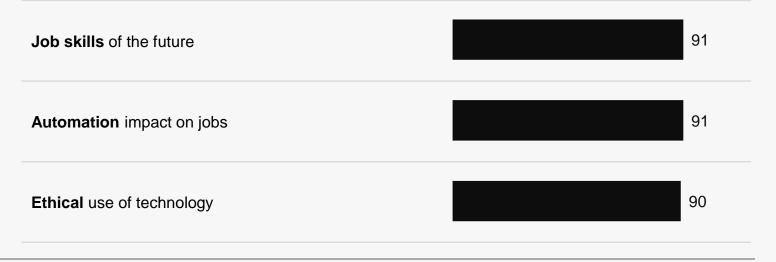
I expect CEOs to manage changes occurring in society, not just those occurring in their business

62%

Among employees,

It is important to me that

my CEO speaks publicly about issues such as:








Scientists and Experts Expected to Lead on Implementation of Innovation

Percent who say, in India

I believe each **should have a big role** in managing the introduction
of innovation

Showing top 5 of 11 items







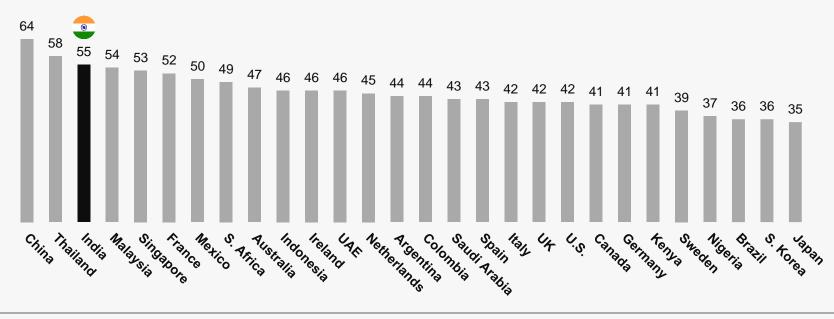
Make the Science Transparent and Accessible to the Public

Percent who agree

GLOBAL 28

Scientists do not know how to communicate with people like me

45%





Restoring Trust in the Promise of Innovation

1

Implementation as important as invention

Mismanaged innovations are as likely to ignite backlash as advance society. With breakthroughs like AI, vaccines, and green energy on the line, explaining the science and managing impacts is essential.

2

Business must partner for change

Business is most trusted to introduce innovation into society, with an emphasis on partnering with government. CEOs need to safeguard jobs and take a stand on emerging ethical concerns.

3

Science must integrate with society

Scientists are still trusted—but increasingly subject to public scrutiny. To build trust in expert recommendations, explain the research, engage in dialogue, and harness peer voices as advocates.

4

Give me control over my future

When people feel in control over how innovations affect their lives, they are more likely to embrace them, not resist them. Listen for concerns, be open to questions.

